AVANTE® garage doors ALUMINUM AND GLASS CONSTRUCTION




America's Favorite Garage Doors®




Avante[®] garage doors are designed with architects, contractors and homeowners in mind. With a sleek aesthetic and section seal, these doors are the perfect choice to modernize any home. Not only can they transform garages, they can also be used as an indoor loft partition or as versatile solarium doors. Many glass options are available to control the degree of light transmission and privacy.







Section Joint Sear



Model AXU

Model AX

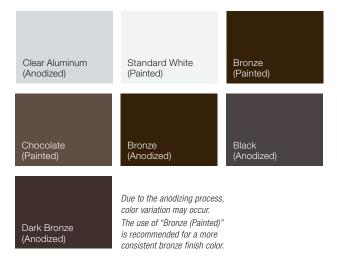
STYLE AND CONSTRUCTION

- Aluminum frame provides a virtually maintenance-free, long-lasting door.
- Intellicore[®] polyurethane insulated rails and stiles. (Model AXU)
- R-value 3.8/U-factor 0.86.
 (Model AXU when glazed with clear insulated glass)
- Many glass and panel options available.
- Section joint seal helps keep out air and water.
- Integral reinforcing fin provides increased strength and longevity. (Available on double car models)
- Heavy-duty steel ball bearing rollers with nylon tires provide quiet operation.

*Doors wider than 14' include built-in reinforcing fin. Standard doors 12' and under do not use built-in reinforcing fin. Usage on widths 12'2" to 14' depend upon glass weight. WINDCODE® doors may vary. Contact your Clopay Dealer for details. Calculated door section R-value is in accordance with DASMA TDS-163.



FRAME/SOLID PANEL COLOR OPTIONS



CUSTOM PAINT OPTIONS

Custom colors make Avante® garage doors personal. Choose a Color Blast® finish or RAL Powder Coating to create the perfect door. The only limit is your imagination! See your Clopay Dealer for details.



Model AXU not available with RAL Powder Coat finish.



DOOR DESIGNS



AX/AXU Single car door



Double car door

HARDWARE

es)


0

Attractive color-matched aluminum grip handles.

Available in all standard color options.

ANTIES
HARDWARE LIMITED 3 YR WARRANTY

GLASS/PANEL OPTIONS



[†] 5/16" clear laminate impact rated glass is available only on AXW8/AXUW8.

Acrylic windows require special cleaning. Never use products that contain ammonia or petroleum products to clean acrylic. Please visit www.clopaydoor.com/acrylic for complete details.

- Glass available in single pane or insulated (laminated and mirrored glass not available insulated).
- Panels can be aluminum to match the aluminum frame. Glass/acrylic panels may be combined with aluminum panels. Custom glass and colors available.



Doors available to meet many regional wind load requirements.

WINDCODE® doors over 16' wide may have reinforcement hardware that shows through the glass panels of the door.



See your Clopay Dealer for details. Or for more information scan this code.

Clear Polygal™

Bronze Polygal™

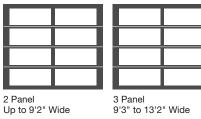
Clear Anodized (Color-matched to frame)

PANEL CONFIGURATIONS (Examples of common sizes shown below)

4 Panel

13'3" to 16'2" Wide

6'6" TO 7'0" HIGH DOORS




2 Panel Up to 9'2" Wide

7'3" TO 8'0" HIGH DOORS



3 Panel



5 Panel 16'3" to 20'2" Wide

2 Panel Up to 9'2" Wide

9'3" to 13'2" Wide

4 Panel 13'3" to 16'2" Wide 5 Panel 16'3" to 20'2" Wide





Visit clopaydoor.com or call 1-800-2CLOPAY (225-6729) for more information on Clopay, America's Favorite Garage Doors.



©2023 Clopay Corporation. All rights reserved. RSDR-AVANTEAXSS-19_REV0423

